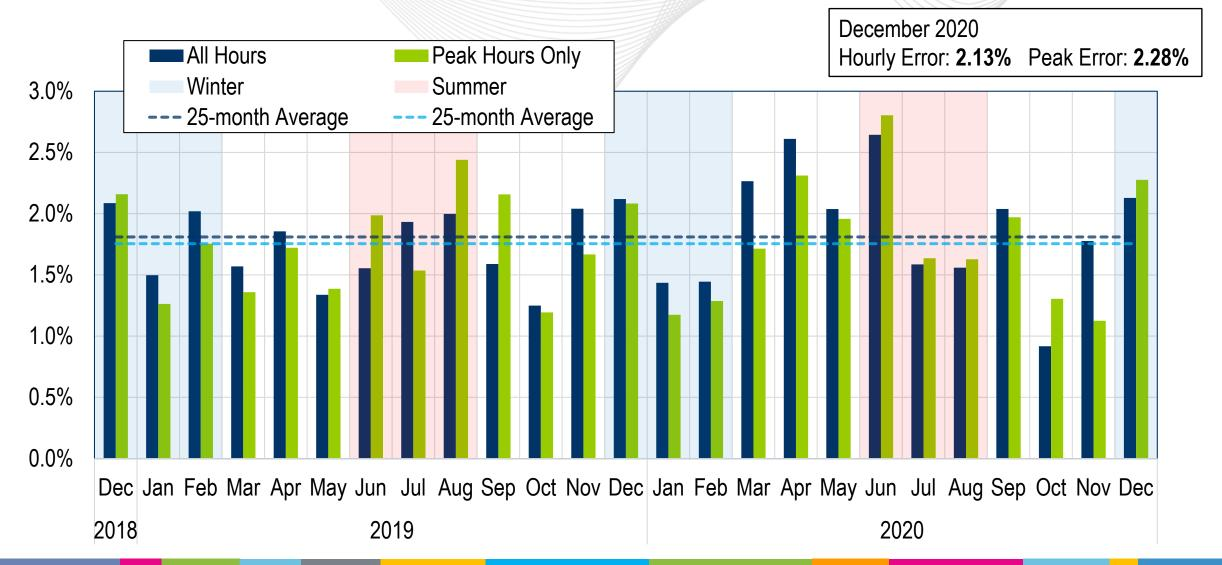


System Operations Report

Hong Chen
Senior Lead Engineer, Markets Coordination
MC Webinar
January 25, 2020

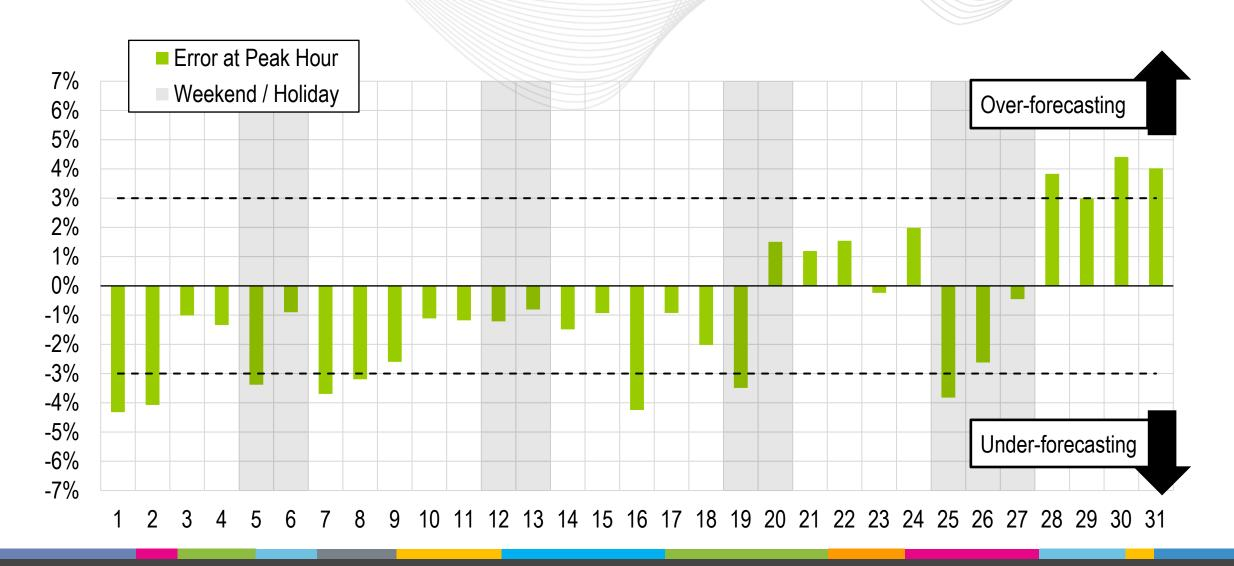


Average Load Forecast Error



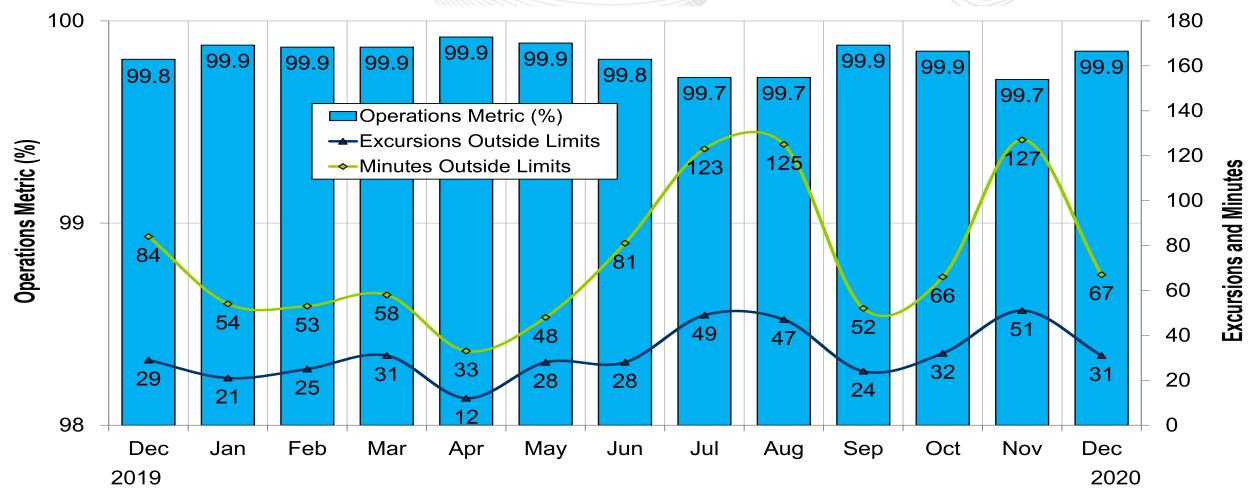


Daily Peak Forecast Error (December)





Monthly BAAL Performance Score



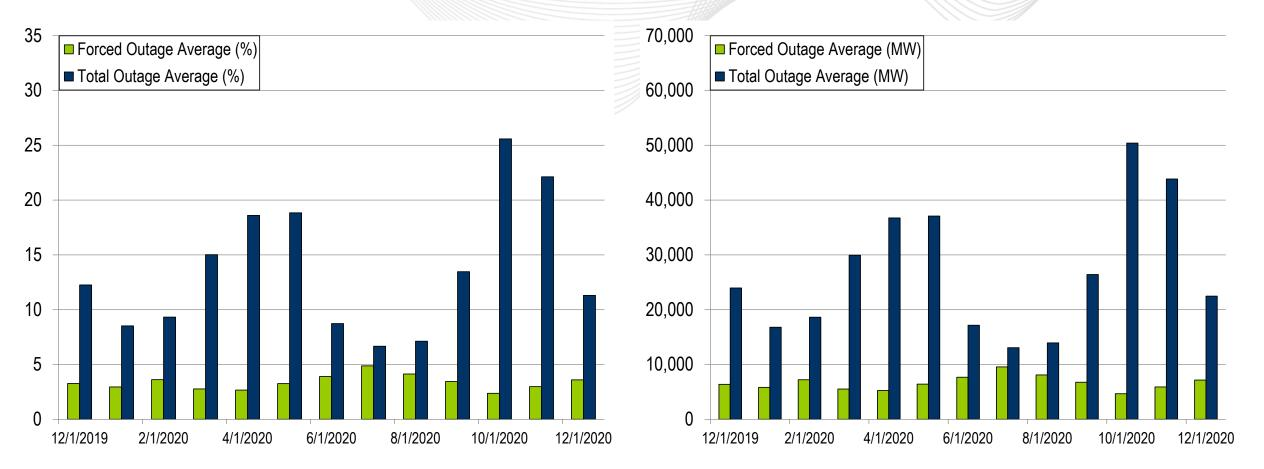
PJM's BAAL performance has exceeded the goal of 99% for each month in 2020.



- One spinning event in the month of December
- Three reserve sharing events with the Northeast Power Coordinating Council (NPCC)
- The following Emergency Procedures occurred in December:
 - 18 Post-Contingency Local Load Relief Warnings (PCLLRW)
 - 1 Conservative Operation
 - 1 Shortage Case Approved



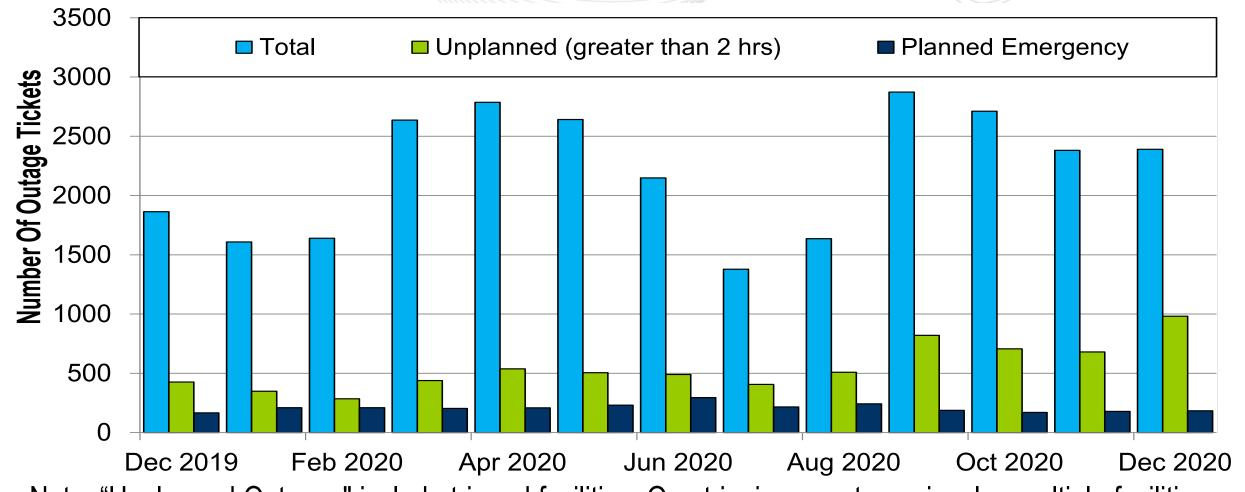
RTO Generation Outage Rate - Monthly



The 13-month average forced outage rate is 3.37% or 6,655 MW. The 13-month average total outage rate is 13.67% or 26,974 MW.



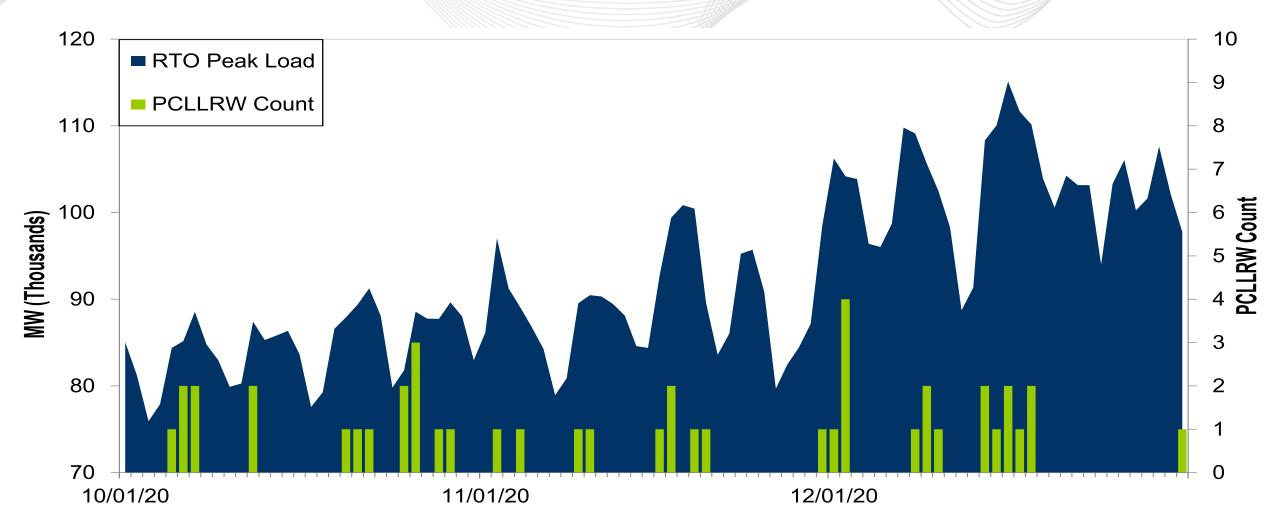
2019-2020 Planned Emergency, Unplanned, and Total Outages by Ticket



Note: "Unplanned Outages" include tripped facilities. One tripping event may involve multiple facilities.



PCLLRW Count Vs. Peak Load - Daily Values For 3 Months





Event	Date	Start Time	End Time	Duration	Region	Tier 1 Estimate (MW)	Tier 1 Response (MW)
1	12/16/20	11:38:17	11:48:39	00:10:22	MAD	268.4	196.9

Event	Date	Start Time	End Time	Duration	Region	Tier 2 Assigned (MW)	Tier 2 Response (MW)	Tier 2 Penalty (MW)
1	12/16/20	11:38:17	11:48:39	00:10:22	MAD	527.6	413.2	114.4

*Tier 2 Response is equal to Tier 2 Assigned for events with duration less than ten minutes



Appendix



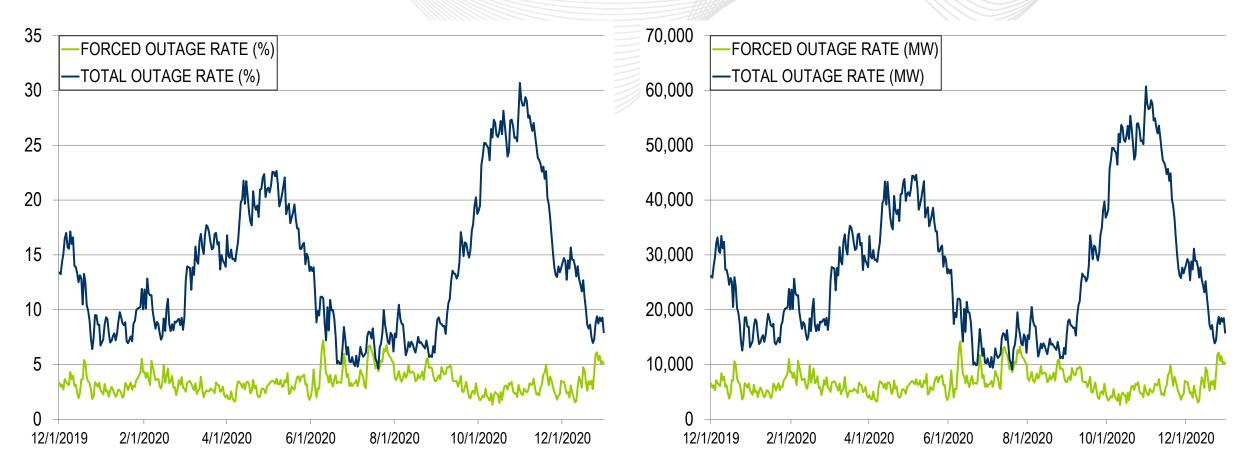
Balancing Authority ACE Limit - Performance Measure

Goal Measurement: Balancing Authority ACE Limit (BAAL)

- The purpose of the new BAAL standard is to maintain interconnection frequency within a predefined frequency profile under all conditions (normal and abnormal), to prevent frequency-related instability, unplanned tripping of load or generation, or uncontrolled separation or cascading outages that adversely impact the reliability of the interconnection. NERC requires each balancing authority demonstrate real-time monitoring of ACE and interconnection frequency against associated limits and shall balance its resources and demands in real time so that its Reporting ACE does not exceed the BAAL (BAAL_{LOW} or BAAL_{HIGH}) for a continuous time period greater than 30 minutes for each event.
- PJM directly measures the total number of BAAL excursions in minutes compared to the total number of minutes within a month. PJM has set a target value for this performance goal at 99% on a daily and monthly basis. In addition, current NERC rules limit the recovery period to no more than 30 minutes for a single event.



RTO Generation Outage Rate - Daily



The 13-month average forced outage rate is 3.37% or 6,655 MW. The 13-month average total outage rate is 13.67% or 26,974 MW.



PCLLRW Count Vs. Peak Load - Daily Values For 13 Months

