# FERC Order 841: Electric Storage Participation in Markets

PJM Manual 11: Energy & Ancillary Service Operations PJM Manual 18: PJM Capacity Market PJM Manual 15: Cost Development Guidelines

Danielle Croop

Sr. Engineer, Operation Analysis & Compliance

Markets and Reliability Committee

August 22, 2019



## Changes to M11, M15 and M18

Action Required	Deadline	Who May Be Affected				
Review and be aware of implementation of Electric Storage Resource Participation Model						
Opt-in for ESR Participation model starting December 3, 2019 by October 1, 2019	12/3/2019, or effective date of FERC approval, or opt-in date of any new resources	Energy Storage Resource marketers				
Review cost offer development for batteries and flywheels						
www.pjm.com		PJM©2019				



- 1. Can sell\* energy, <u>Capacity</u>, and A/S (incl. Black Start etc.) the resource is technically capable of providing
- 2. <u>Dispatched</u> and <u>sets price</u> as seller and buyer
- 3. Bid parameters that account for ESR characteristics

4. Min market threshold is 100 kW

= already in compliance

5. Stored MWh are billed at LMP as wholesale

\* "Eligible to provide..."



### FERC 841 Edits to and Manual 11

- Update for FERC Order 814 Electric Storage Resource Participation Model
  - Added section 2.3.4B Energy Storage Resource (ESR)
    Participation Model and clarification throughout where appropriate
    - Defined modes: charge, discharge and continuous
    - Opt in and out process for the ESR participation model
    - Updated ESR hourly limits



Manual 15: Section 7 - Hydro

Clarifying update on pumping cost equations in Section 7.3

**Basic Pumped Storage Fuel Cost** – Pumped storage fuel cost shall be calculated on a seven (7) day rolling basis by multiplying the real time bus LMP at the plant node by the actual power consumed when pumping divided by the pumping efficiency. The pumping efficiency is determined annually based on actual pumping operations or by OEM curves if annual data is not available due to the immaturity of the unit. The following equations govern pumping storage fuel cost:

Pumping Power Cost (\$/MWh) = Real Time LMP (\$/MWh)\*Pumping Power (MWh)

Pumping Power Cost 
$$\left(\frac{\$}{MWh}\right) = \left(\frac{\sum_{168}^{1} \text{Real Time LMP}\left(\frac{\$}{MWh}\right) * \text{Pumping Power (MWh)}}{\sum_{168}^{1} \text{Pumping Power (MWh)}}\right)$$



- Updates to define Efficiency Factor, Fuel Cost, VOM and Ancillary Service costs
  - Efficiency factors measure the ratio of generation produced to the amount of electricity used to charge
  - Fuel cost using the average charging cost and defined in resource's FCP
  - Maintenance and Operating cost inclusion and exclusion guidelines and submitted in resource's VOM template
  - Ancillary Services status quo definitions



### FERC 841 Edits to and Manual 18

- Manual 18: PJM capacity Market
  - Updated definition of Capacity Storage Resource
    - » Capacity Storage Resources shall mean Energy Storage Resource that participates in the Reliability Pricing Model or is otherwise treated as capacity in PJM's markets such as through a Fixed Resource Requirement Capacity Plan
  - Clarified that ESRs may not receive Peak Load Contributions for energy they charge and then later sell back to the grid

**J**pjm

## 2019 FERC 841 Manual Changes

	Committee	May	Jun	Jul	Aug	Sep	Oct
	MIC	<u> </u>	0/12	7/10			
Manual	MRC				7/25 📩 8/22		
15	MC				<u> </u>	<b>9/26</b>	
	Board						$\star$
Manual	MIC		6/12	7/10			
18 & 11	MRC				7/25 🔀 8/22		
	MSS			6/20			
Manual 27 & 28	MIC			07/10	8/7		
21 & 20	MRC				<u> </u>	9/26	
	SOS		6/6			<b>*</b> 9/5	
Manual 36, 40 & 14D	OC	Information	<b>0</b> 6/11			9/10	
00, 40 Q 14D	MRC	• First Read				9/26	10/31 📩
Manual 36	DTS	► Endorseme		6/18			



- Questions: <u>esr@pjm.com</u>
- Issue Tracking: Electric Storage
  Participation FERC Order 841

1



## Appendix A: More information on M15 edits



### Section 11- Batteries and Flywheel

#### Section 11: Energy Storage Resource Batteries and Flywheels

This section contains information for the development of Energy Storage Resource battery and flywheel cost offers. . Regulation only resources should see Section 11.8.

Battery- device to store electrical energy via chemicals

Flywheel- mechanical device for storing rotational energy

#### 11.1 Heat Rates Efficiency Factor

Efficiency factor is a battery or flywheel version of a heat rate. Efficiency factors measure the ratio of generation produced to the amount of electricity used to charge.

Efficiency Factor = MWh Discharged

Efficiency factors can be calculated over the time period specified by the Market Seller in the Fuel Cost Policy. A Market Seller must make the choice of method in their fuel cost policy and cannot change to another method for a period specified in Section 2.1

Energy Storage Resources do not burn fuel so heat rates are not applicable.

### **11.2 Performance Factors**

#### Note:

The information in Section 2.2 contains basic Performance Factor information relevant for all unit types. The following additional information only pertains to <u>batteries and flywheels</u><u>Energy</u><u>Storage Resources</u>.

Energy Storage Resources<u>Battery and flywheel</u> do not burn fuel so Performance Factors are equal to 1.0.



### Section 11- Batteries and Flywheel

### 11.3 Fuel Cost

### Note:

The information in Section 2.3 contains basic Fuel Cost information relevant for all unit types. The following additional information only pertains to Energy Storage Resources batteries and flywheels:

Energy Storage Resource's fuel costs are equal to zero.

To be consistent throughout the manual, the term fuel cost is used to account for the energy necessary to charge the battery or flywheel.

### 11.3.1 Total Fuel Cost

Market Sellers for batteries and flywheels must identify in their Fuel Cost Policies the methodology they are using to calculate fuel cost (charging cost).

Fuel Cost 
$$\left(\frac{\$}{MWh}\right) = \left(average charge cost \left(\frac{\$}{MWh}\right)^*$$
efficiency factor



#### 11.3.2 Operating Costs

Operating Costs may include, but are not limited to: acids and lithium ion replacements

### 11.4 Start-up Cost

Energy Storage Resource's Battery and flywheel Start Fuel and Total Fuel Related Costs are equal to zero.

### 11.5 No-Load Cost

Energy Storage Resources do not have No-load costs.Battery and flywheel no-load costs are equal to zero.

### **11.6 Maintenance**

Note:

The information in Section 2.6 contains basic Maintenance Cost information relevant for all unit types. The following additional information only pertains to Energy Storage Resources batteries and flywheels.

Batteries and flywheels cannot include costs that can be included in their capacity offer such as straight time labor. Maintenance costs for batteries and flywheels may include, but are not limited to: cell repairs/replacements, inverter maintenance, and generation owned GSU/ Interconnection Transmission maintenance.



### Section 11- Batteries and Flywheel

### **11.7 Synchronized Reserve Cost**

#### Note:

The information in Section 2.7 contains basic Synchronized Reserve Cost information relevant for all unit types. The following additional information only pertains to Energy Storage Resources batteries and flywheels if applicable.

The cost to provide synchronous reserves from battery or flywheel resources shall be equal to the margin up of \$7.50 per MWh of reserves offered plus the maintenance adder

### **11.8 Regulation Cost**

#### Note:

The information in Section 2.8 contains basic Regulation Cost information relevant for all unit types. The following additional information only pertains to Energy Storage Resources batteries and flywheels.

Energy Storage Resources Batteries and flywheels shall calculate Energy Storage Unit Losses in accordance with the equation below. The "Cost Increase due to Heat Rate Increase



## Appendix B: Additional Information



## Timeline of FERC Order 841


	2016 2018				2019				
	Q4	Q1	Q2	Q3	Q4	Q1	Q2	Q3	Q4
FERC NOPR on Energy Storage & Distributed Energy Resources	e No	v. 4, 20′	16						
FERC Final rule Electric Storage Participation Markets		Fe	b. 15, 2	2018					
PJM ESR Accounting Proposal Filing					O	Dec. 3,	2018		
PJM ESR Markets & Operations Proposal					Ó	Dec. 3	, 2018		
PJM limited answer to ESR Filing						Dec. <sup>•</sup>	10, 2018	8	
PJM Responds to Protests & Comments							Mar. 5,	2019	
FERC Request for Additional Information							🔵 Apr.	1, 2019	
PJM Response to FERC Questions							OM	ay 1, 20′	19
PJM Submits Additional Answers							OM	ay 14, 2	019
FERC Order on Rehearing and Clarification								1ay 16, 2	2019
Implementation								Dec. 3, 2	019 🥑



## **Electric Storage Resource Definition**

- Electric Storage Resource (ESR)= "a resource capable of receiving electric energy from the grid and storing it for later injection of electric energy back to the grid."
- Connected at: transmission, distribution, or behind a customer meter.
  - PJM has ESR at both T and D today, none behind a meter that inject.
- Excludes demand response.
- Includes pumped hydro

Over 5,300 MW of Electric Storage Resources currently in PJM



\*\* Data taken from Generation Queue and EIA 860

17



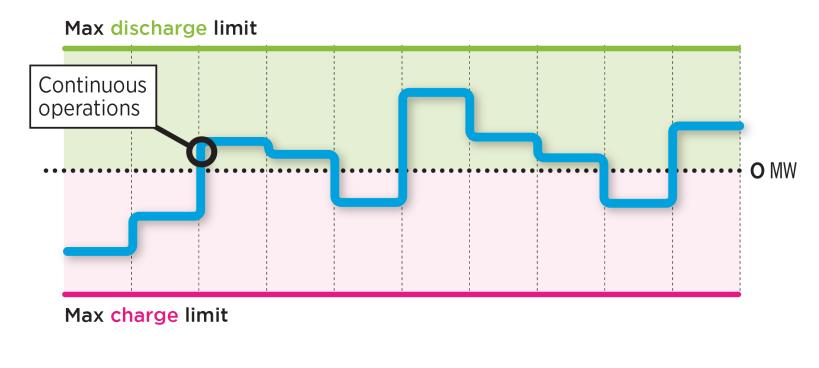
## **ESR Participation Model Overview**

- ESRs will be modeled as one continuous resource
- PJM will not make commitment decisions in the ESR model
  - Start-up and no load cost will not be considered
- PJM will not manage state of charge
  - Resource owners use mode of operation, offers, and parameters
- 3 modes of operation:
  - Continuous, Charge & Discharge
- Parameters
  - Max/Min charge/discharge, etc
  - Ramp rate considered infinite only in continuous mode



## **Continuous Operation Mode**

ESRs can update their max charge and discharge limits hourly in day-ahead, and more frequently in real-time.



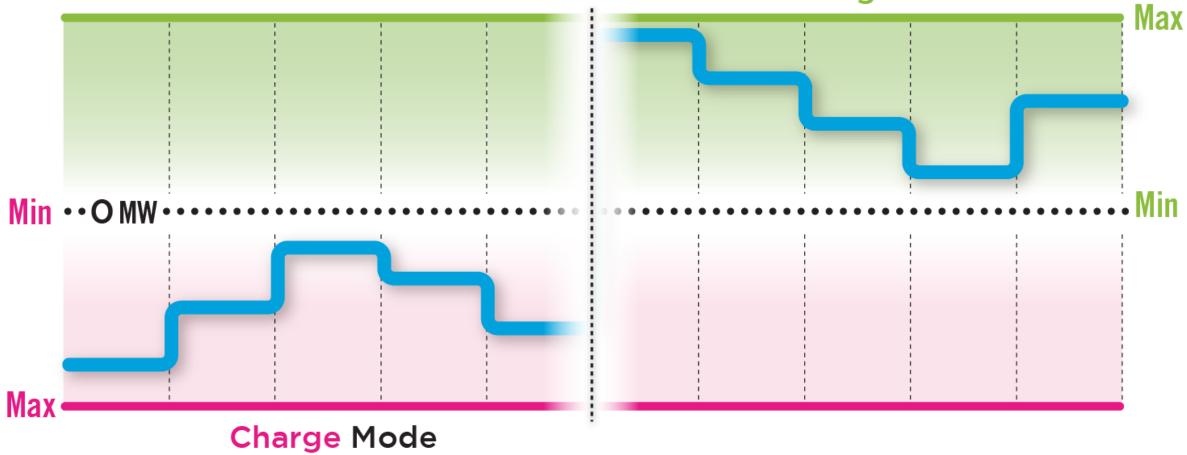
Price	MW		
\$10.00	20		
\$ 9.00	15		
\$ 8.00	10		
\$ 7.00	5		
\$ 6.00	0		
\$ 5.00	0		
\$ 4.00	0		
\$ 3.00	-5		
\$ 2.00	-10		
\$ 1.00	-15		

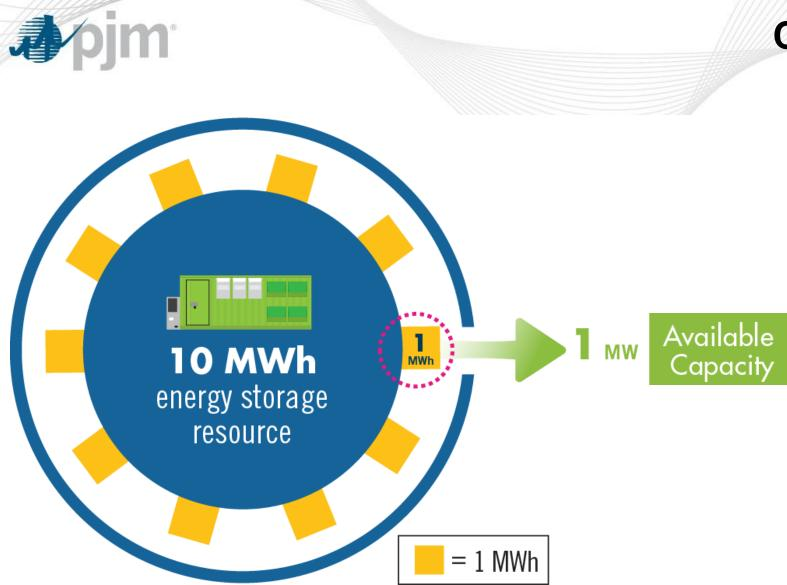
\*\* State of charge telemetry will be requested for telemetered resources



### Charge and Discharge Modes

**Discharge Mode** 





## **Capacity Market (RPM)**

PJM maintaining the requirement, per manual 21, that capacity resources have a minimum 10 hour duration.

ESR capacity interconnection rights will be derated based on the total energy capability of the resource

- Total MWh/10h





- November 4, 2016 FERC NOPR on Energy Storage and Distributed Energy Resources.
- February 15, 2018 FERC Final rule Electric Storage Participation Markets
- December 3, 2018
  - PJM ESR Accounting Proposal filing
  - PJM ESR Markets and Operations Proposal
- December 10, 2018 PJM limited answer to ESR filing
- March 5, 2019 PJM responds to protests and comments
- April 1, 2019 FERC Request for Additional Information
- May 1, 2019 PJM Response to FERC Questions
- May 16, 2019 FERC Order on Rehearing and Clarification
- May 14, 2019 PJM submits additional answers
- Dec 3, 2019 Implementation Issue Tracking