

System Operations Report

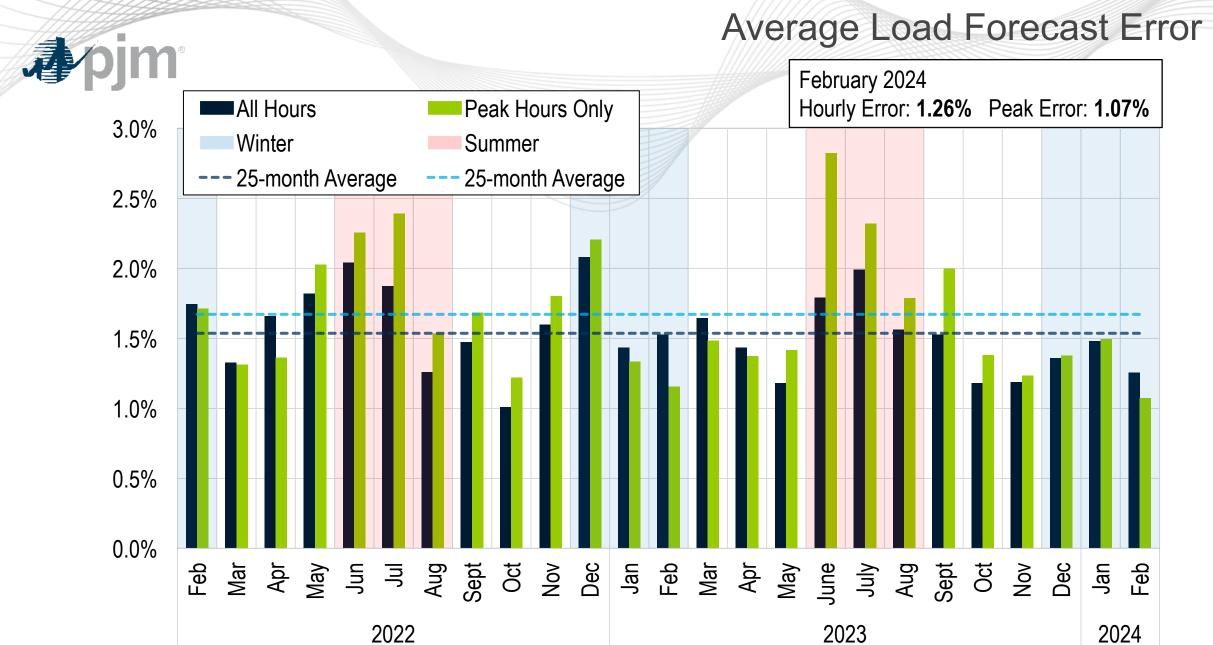
Stephanie Schwarz

Manager, Markets Coordination

Operating Committee

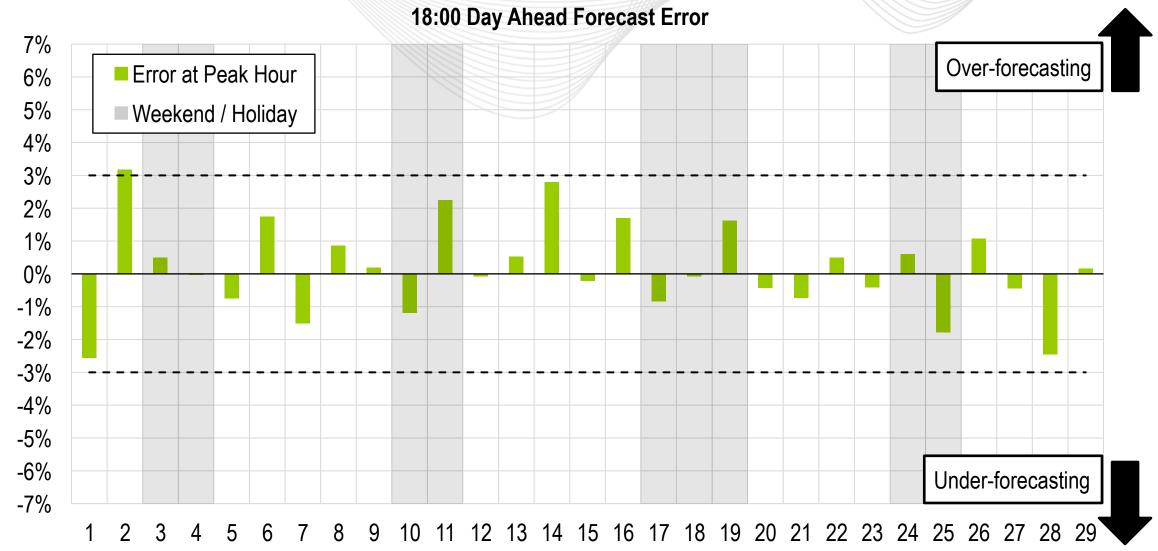
March 7, 2024

www.pjm.com | Public PJM©2023



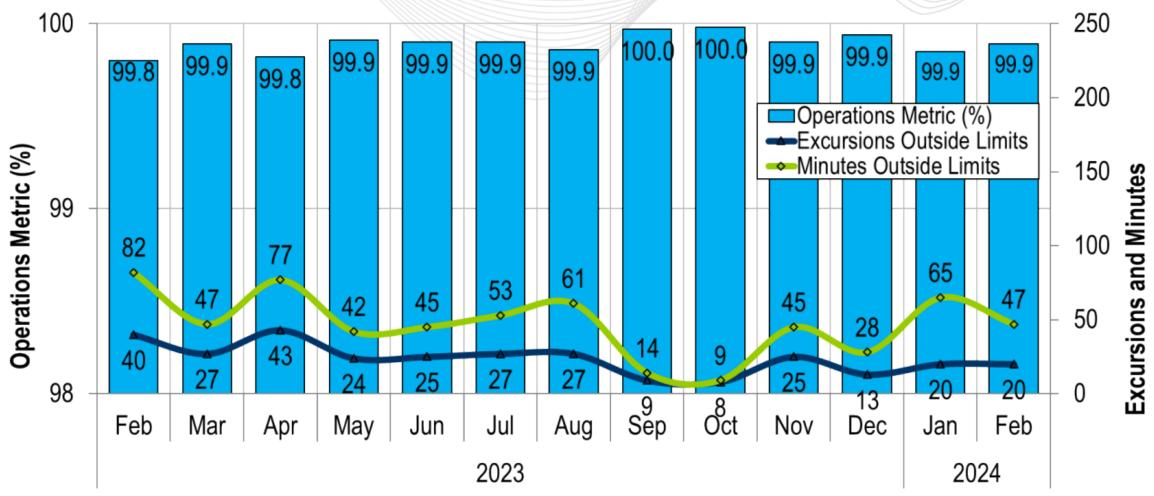


Daily Peak Forecast Error (February)





Monthly BAAL Performance Score



PJM's BAAL performance has exceeded the goal of 99% for each month in 2023 and 2024.



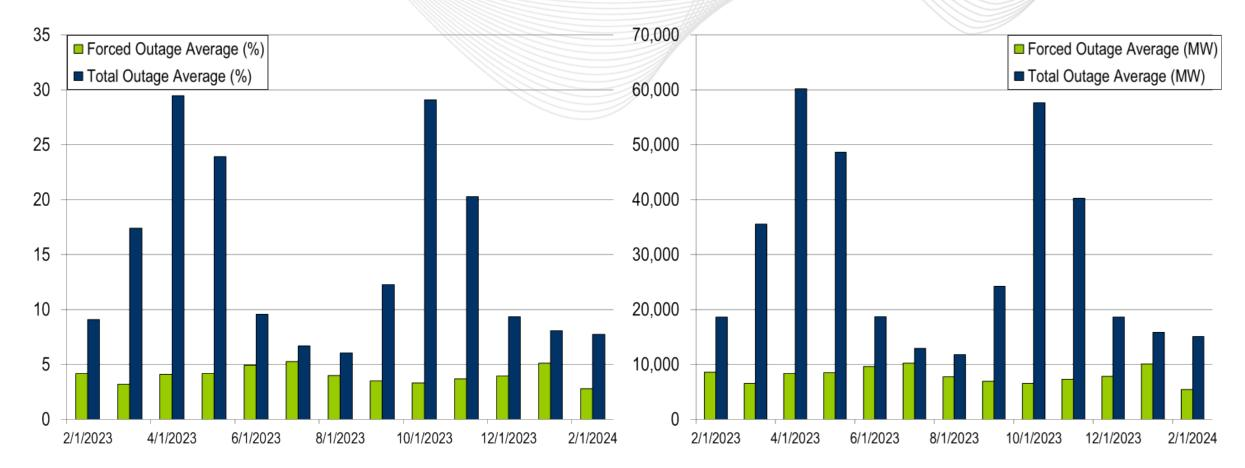
- 3 Shared Reserve events
- 1 Spin Event
- The following Emergency Procedures occurred:
 - 3 Post Contingency Local Load Relief Warnings (PCLLRWs)



• There have been no approved shortage cases for the month of February 2024



RTO Generation Outage Rate - Monthly

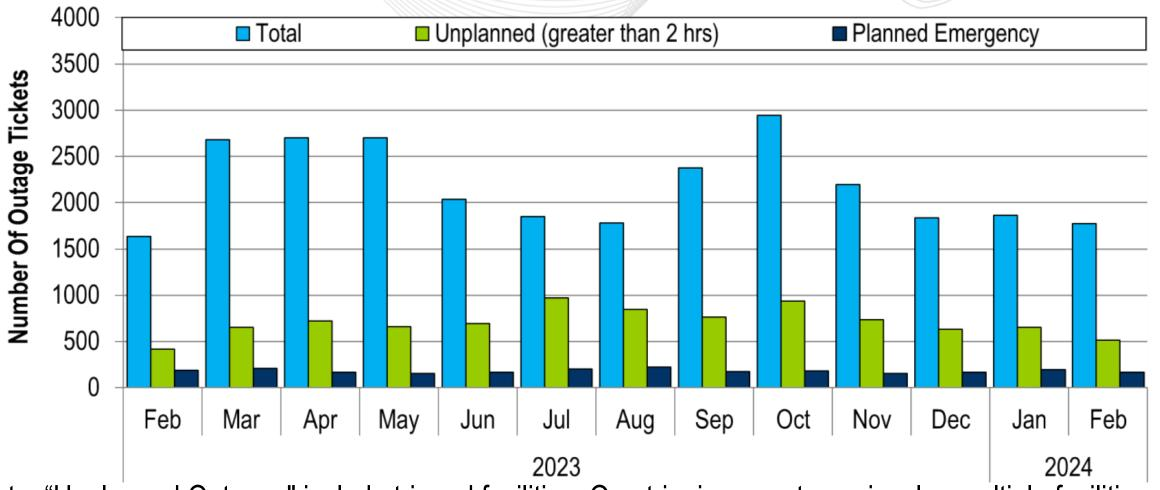


The 13-month average forced outage rate is 4.04% or 8,018 MW. The 13-month average total outage rate is 14.58% or 29,169 MW.

www.pjm.com | Public 7 PJM©2023



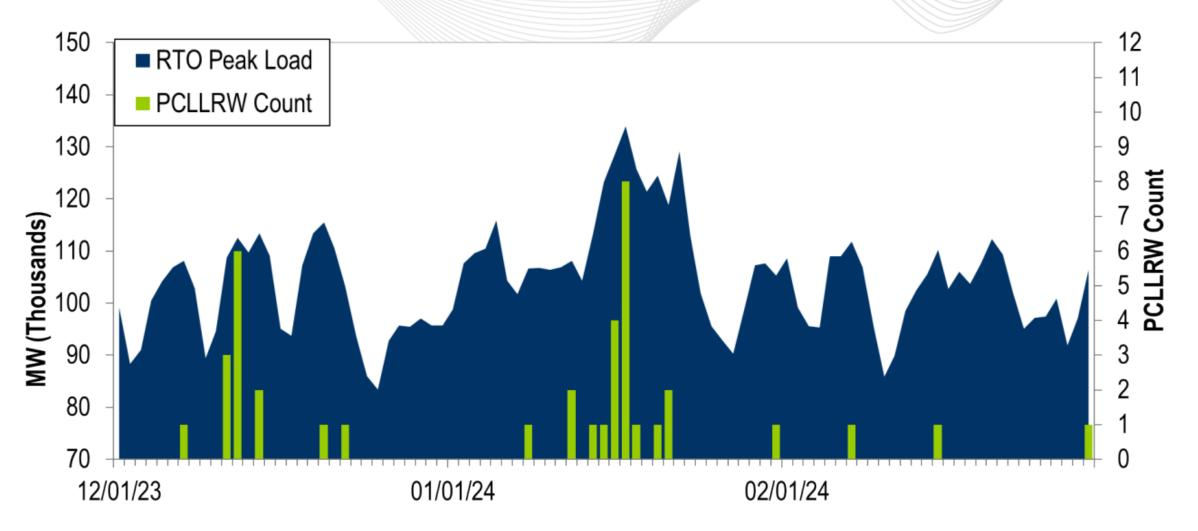
2022-2023 Planned Emergency, Unplanned, and Total Outages by Ticket



Note: "Unplanned Outages" include tripped facilities. One tripping event may involve multiple facilities.



PCLLRW Count Vs. Peak Load - Daily Values For 3 Months





Spin Response

Event	1		
Date	02/24/24		
Start Time	15:48:08		
End Time	16:00:27		
Duration	00:12:19		
Region	RTO		
Resource Type	Gen	DR	Total
Assigned (MW)	2689	262	2951
Estimated Expected Response of Assigned Resources (MW)	2689	262	2951
Actual Response of Assigned Resources (MW)	964	20	984
Output Increase of Resources without Assignment (MW)	1777	0	1777
Percent Response To Estimated Expected Response (%)	36%	7%	33%
Penalty (MW)	1724	243	1967



System Operations Report

Presenter:

Stephanie Schwarz,

Stephanie.Schwarz@pjm.com

SME:

Ross Kelly,

Ross.Kelly@pjm.com



Member Hotline

(610) 666 - 8980

(866) 400 - 8980

custsvc@pjm.com



Appendix

www.pjm.com | Public PJM©2023



Balancing Authority ACE Limit - Performance Measure

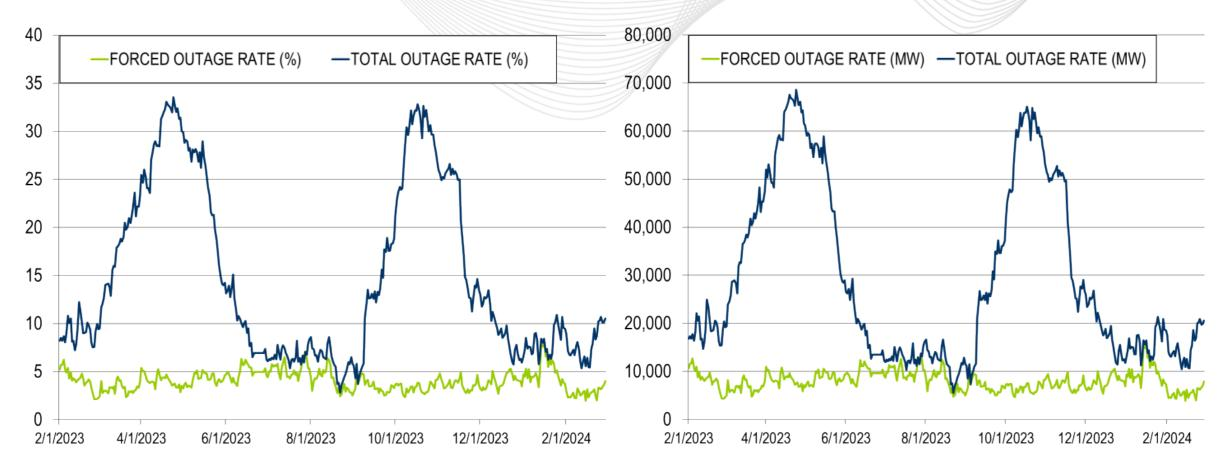
Goal Measurement: Balancing Authority ACE Limit (BAAL)

- The purpose of the new BAAL standard is to maintain interconnection frequency within a predefined frequency profile under all conditions (normal and abnormal), to prevent frequency-related instability, unplanned tripping of load or generation, or uncontrolled separation or cascading outages that adversely impact the reliability of the interconnection. NERC requires each balancing authority demonstrate real-time monitoring of ACE and interconnection frequency against associated limits and shall balance its resources and demands in real time so that its Reporting ACE does not exceed the BAAL (BAAL LOW or BAAL HIGH) for a continuous time period greater than 30 minutes for each event.
- PJM directly measures the total number of BAAL excursions in minutes compared to the total number of minutes within a month. PJM has set a target value for this performance goal at 99% on a daily and monthly basis. In addition, current NERC rules limit the recovery period to no more than 30 minutes for a single event.

www.pjm.com | Public PJM©2023



RTO Generation Outage Rate - Daily



The 13-month average forced outage rate is 4.04% or 8,018 MW. The 13-month average total outage rate is 14.58% or 29,169 MW.



PCLLRW Count Vs. Peak Load - Daily Values For 13 Months

