Submission of Supplemental Projects for Inclusion in the Local Plan



Need Number: APS-2019-009

Process Stage: Submission of Supplemental Project for inclusion in the Local Plan 2/19/2020

Previously Presented:

Need Meeting 6/28/2019 (PN-2019-025) Need Meeting 7/24/2019 (APS-2019-009) Solutions Meeting 7/31/2019 (PN-2019-025) Solutions Meeting 12/18/2019 (APS-2019-009)

Project Driver:

Equipment Material Condition, Performance and Risk

Operational Flexibility and Efficiency

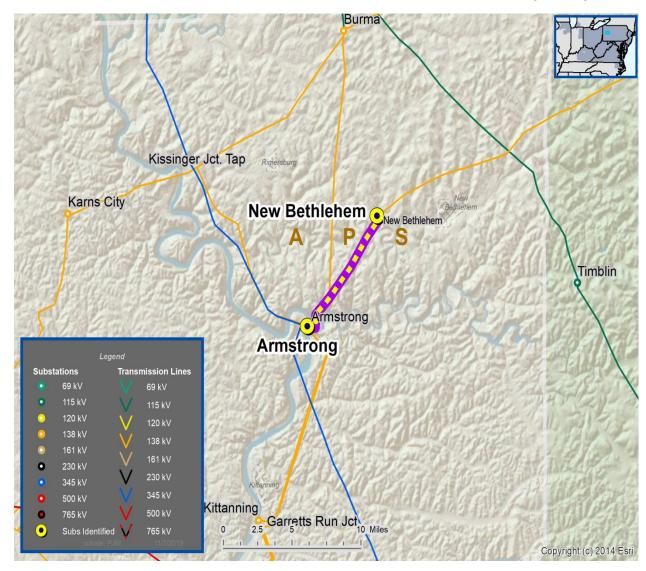
Specific Assumption Reference:

System Performance Projects Global Factors

- System reliability and performance
- Substation/line equipment limits

Upgrade Relay Schemes

- Relay schemes that have a history of misoperation
- Obsolete and difficult to repair communication equipment (DTT, Blocking, etc.)
- Communication technology upgrades
- Bus protection schemes





Need Number: APS-2019-009

Process Stage: Submission of Supplemental Project for inclusion in the Local Plan 2/19/2020

Problem Statement:

• FirstEnergy has identified protection schemes using a certain vintage of relays and communication equipment that have a history of misoperation.

• Proper operation of the protection scheme requires all the separate components perform adequately during a fault.

• In many cases the protection equipment cannot be repaired due to a lack of replacement part and available expertise in the outdated technology.

• Transmission line ratings are limited by terminal equipment.

Need Number	Transmission Line / Substation Locations	Existing Line Rating (SN / SE)	Existing Conductor Rating (SN / SE)	Limiting Terminal Equipment
APS-2019-009	Armstrong – New Bethlehem 138 kV Line	293/332	308/376	Line Trap, Substation Conductor
PN-2019-025	New Bethlehem – Brookville 138 kV Line	295/342	308/376	Line Trap, Substation Conductor, Circuit Breaker

Need Number: APS-2019-009

Process State: Submission of Supplemental Project for inclusion in the Local Plan 2/19/2020

Selected Solution:

Need Number	Transmission Line / Substation Locations	New MVA Line Rating (SN / SE)	Supplementa I Project ID	Scope of Work	Estimated Costs (\$ M)	Target ISD
APS-2019-009 PN-2019-025	Armstrong – New Bethlehem 138 kV Line New Bethlehem – Brookville 138 kV Line	308/376 308/376	s2045.2 (APS) S2045.1 (PN)	Armstrong 138 kV Substation – Replace line trap and substation conductor	\$0.4M	4/1/2020

Model: 2018 Series 2023 Summer RTEP 50/50



Penelec/APS Transmission Zone M-3 Process Multiple Misoperation Relay Projects

Need Number: PN-2019-026, PN-2019-034, APS-2019-010, and APS-2019-011

Process Stage: Submission of Supplemental Project for inclusion in the Local Plan 2/19/2020

Previously Presented:
Need Meeting 07/11/2019
Solution Meeting 08/08/2019

Project Driver:

Equipment Material Condition, Performance and Risk

Operational Flexibility and Efficiency

Specific Assumption Reference:

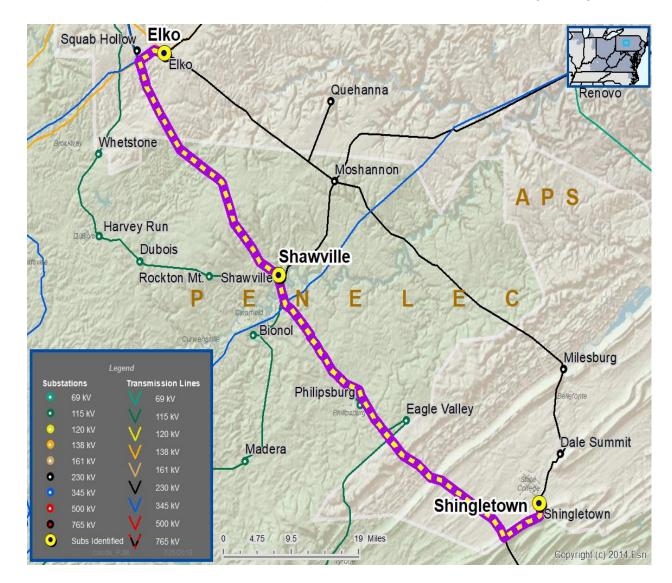
System Performance Projects Global Factors

- System reliability and performance
- Substation/line equipment limits

Upgrade Relay Schemes

- Relay schemes that have a history of misoperation
- Obsolete and difficult to repair communication equipment (DTT, Blocking, etc.)
- Communication technology upgrades
- Bus protection schemes

Continued on next slide...





Penelec/APS Transmission Zone M-3 Process Multiple Misoperation Relay Projects

Need Number: PN-2019-026, PN-2019-034, APS-2019-010, and APS-2019-011

Process Stage: Submission of Supplemental Project for inclusion in the Local Plan 2/19/2020

Problem Statement:

 FirstEnergy has identified protection schemes using a certain vintage of relays and communication equipment that have a history of misoperation.

• Proper operation of the protection scheme requires all the separate components perform adequately during a fault.

• In many cases the protection equipment cannot be repaired due to a lack of replacement part and available expertise in the outdated technology.

Transmission line ratings are limited by terminal equipment.

Need Nu	mber	Transmission Line / Substation Locations	Existing Line Rating (SN / SE)	Existing Conductor Rating (SN / SE)	Limiting Terminal Equipment
PN-2019- APS-2019		Shawville – Shingletown 230 kV Line	489/554	546/666	Line Relaying, Line Trap, Substation Conductor
PN-2019- APS-2019		Elko – Shawville 230 kV Line	489/554	546/666	Line Relaying, Line Trap, Substation Conductor

Penelec/APS Transmission Zone M-3 Process Multiple Misoperation Relay Projects

Need Number: PN-2019-026, PN-2019-034, APS-2019-010, and APS-2019-011

Process Stage: Submission of Supplemental Project for inclusion in the Local Plan 2/19/2020

Selected Solution:

Need Number	Transmission Line / Substation Locations	New MVA Line Rating (SN / SE)	Supplement al Project ID	Scope of Work	Estimate d Costs (\$ M)	Target ISD
PN-2019-026 APS-2019- 011	Shawville – Shingletown 230 kV Line	546/666	s2051.1 (PN), s2051.2(APS)	 Shawville 230 kV Substation – Replace line trap and substation conductor (s2051.1) Shingletown 230 kV Substation – Replace line relaying, line trap, and substation conductor (s2051.2) 	\$0.9M	12/1/2020
PN-2019-034 APS-2019- 010	Elko – Shawville 230 kV Line	546/666	s2052.2 (PN), s2052.1 (APS)	 Elko 230 kV Substation – Replace line relaying, line trap, and substation conductor (s2052.1) Shawville 230 kV Substation – Replace line relaying and line trap (s2052.2) 	\$1.3M	6/15/2020

No topology changes, no bubble diagram required.

Model: 2018 Series 2023 Summer RTEP 50/50





Need Number: APS-2019-014

Process Stage: Submission of Supplemental Project for inclusion in the Local Plan

05/22/2020

Previously Presented:

Need Meeting 12/18/2019 Solution Meeting 3/19/2020

Project Driver:

Equipment Material Condition, Performance and Risk

Operational Flexibility and Efficiency

Specific Assumption Reference:

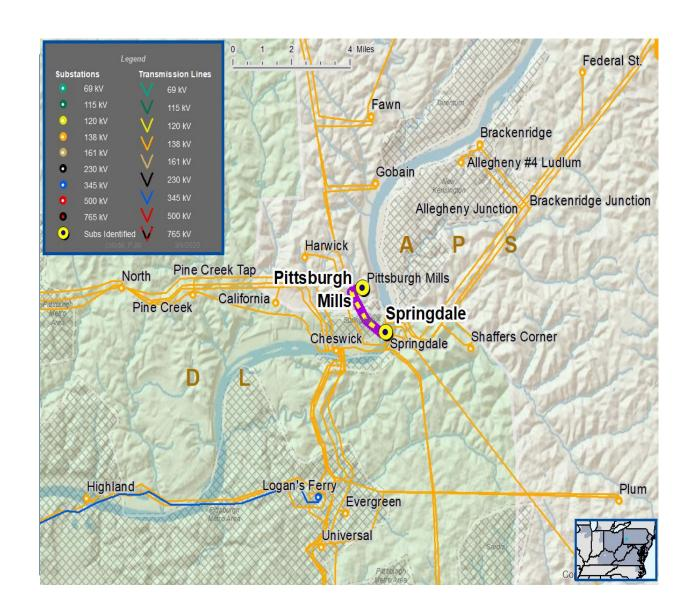
System Performance Projects Global Factors

- System reliability and performance
- Substation/line equipment limits

Upgrade Relay Schemes

- Relay schemes that have a history of misoperation
- Obsolete and difficult to repair communication equipment (DTT, Blocking, etc.)
- Communication technology upgrades
- Bus protection schemes

Continued on next slide...





Problem Statement:

- FirstEnergy has identified protection schemes using a certain vintage of relays and communication equipment that have a history of misoperation.
- Proper operation of the protection scheme requires all the separate components perform adequately during a fault.
- In many cases the protection equipment cannot be repaired due to a lack of replacement parts and available expertise in the outdated technology.
- Transmission line ratings are limited by terminal equipment.

Need Number	Transmission Line / Substation Locations	Existing Line Rating (SN / SE)	Existing Conductor Rating (SN / SE)	Limiting Terminal Equipment
APS-2019-014	Pittsburgh Mills - Springdale 138 kV Line	293/302	296/302	Line Trap

Selected Solution:

Need Number	Transmission Line / Substation Locations	Supplemental Project ID	New MVA Line Rating (SN / SE)	Scope of Work	Estimate d Costs (\$ M)	Target ISD

No topology changes, no bubble diagram required.

Model: 2019 RTEP model for 2024 Summer (50/50)





Need Number: APS-2019-012

Process Stage: Submission of Supplemental Project for inclusion in

the Local Plan 10/05/2020

Previously Presented: Need Meeting 04/20/2020 Solution Meeting 05/22/2020

Project Driver:

Customer Service

Specific Assumption Reference:

New customer connection request will be evaluated per FirstEnergy's "Requirements for Transmission Connected Facilities" document and "Transmission Planning Criteria" document.

Problem Statement:

New Customer Connection – A customer requested 138 kV service, anticipated load is 27 MW, location is near the Buckhannon – Corder Crossing (Pruntytown) 138 kV line.

Requested in-service date is December 2020.

Geographic Map: Include all facilities mentioned on slide, small locator map and a legend.

APS Transmission Zone M-3 Process Mon Power

Need Number: APS-2019-012

Process Stage: Submission of Supplemental Project for inclusion in

the Local Plan 10/05/2020

Selected Solution:

 Tap the Buckhannon-Corder Crossing 138 kV line approximately 9.6 miles from Buckhannon substation and build a 138 kV line one span toward the proposed customer substation

• Install two (2) 138 kV in-line switches on either side of the new customer tap connection

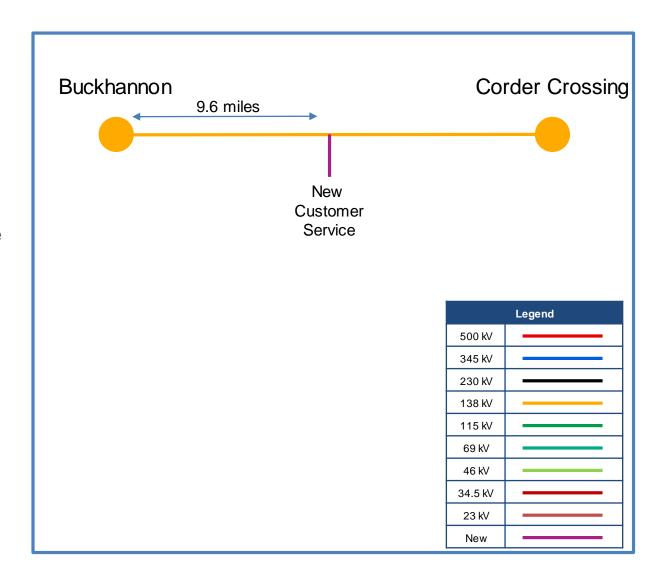
• Install one (1) 138 kV in-line switch on the line extension towards the customer substation

Estimated Cost: \$0.8M

Projected In-Service: 12/31/2020

Supplemental Project ID: s2288

Model: 2019 Series 2024 Summer RTEP 50/50





Need Number: APS-2020-002

Process State: Submission of Supplemental Project for inclusion in the

Local Plan 10/05/2020

Previously Presented:

Need Meeting 04/20/2020 Solution Meeting 07/17/2020

Project Driver:

Equipment Material Condition, Performance and Risk Operational Flexibility and Efficiency

Specific Assumption Reference:

System Performance Projects Global Factors

- System reliability and performance
- Substation/line equipment limits

Upgrade Relay Schemes

- Relay schemes that have a history of misoperation
- Obsolete and difficult to repair communication equipment (DTT, Blocking, etc.)
- Communication technology upgrades
- Bus protection schemes

Continued on next slide...

Geographic Map:
Include all facilities mentioned on slide, small locator map
and a legend.



Problem Statement:

- FirstEnergy has identified protection schemes using a certain vintage of relays and communication equipment that have a history of misoperation.
- Proper operation of the protection scheme requires all the separate components perform adequately during a fault.
- In many cases the protection equipment cannot be repaired due to a lack of replacement parts and available expertise in the outdated technology.
- Transmission line ratings are limited by terminal equipment.

Need Number	Transmission Line / Substation Locations	Existing Line Rating (SN / SE)	Existing Conductor Rating (SN / SE)	Limiting Terminal Equipment
	Roxbury - Greene 138 kV Line	164 / 206	221 / 268	Disconnect Switch, Substation Conductor
APS-2020-002	Greene – Letterkenny 138 kV Line	221 / 268	221 / 268	N/A
	Letterkenny - Grand Point 138 kV Line	196 / 228	221 / 268	Line Trap

Selected Solution:

Need Number	Transmission Line / Substation Locations	Supplement al Project ID	New MVA Line Rating (SN / SE)	Scope of Work	Estimate d Cost (\$ M)	Target ISD
	Roxbury – Greene 138 kV Line	s2289	221 / 268	 Roxbury 138 kV Substation – Replace line relaying, disconnect switch, and substation conductor 		4/29/2021
APS-2020- 002	Greene - Letterkenny 138 kV Line		221 / 268	-	\$0.5 M	
302	Letterkenny – Grand Point 138 kV Line		221 / 268	 Grand Point 138 kV Substation – Replace line relaying and line trap 		

Model: 2020 RTEP model for 2025 Summer (50/50)





Need Number: APS-2020-004, APS-2020-005, APS-2020-006, APS-2020-

008, PN-2020-015

Process Stage: Submission of Supplemental Project for inclusion in the

Local Plan 10/05/2020

Previously Presented: Need Meeting 05/22/2020 Solution Meeting 07/17/2020

Project Driver:

Equipment Material Condition, Performance and Risk Operational Flexibility and Efficiency

Specific Assumption Reference:

System Performance Projects Global Factors

- System reliability and performance
- Substation/line equipment limits

Upgrade Relay Schemes

- Relay schemes that have a history of misoperation
- Obsolete and difficult to repair communication equipment (DTT, Blocking, etc.)
- Communication technology upgrades
- Bus protection schemes

Continued on next slide...

Geographic Map:
Include all facilities mentioned on slide, small locator map
and a legend.





Problem Statement:

- FirstEnergy has identified protection schemes using a certain vintage of relays and communication equipment that have a history of misoperation.
- Proper operation of the protection scheme requires all the separate components perform adequately during a fault.
- In many cases the protection equipment cannot be repaired due to a lack of replacement parts and available expertise in the outdated technology.
- Transmission line ratings are limited by terminal equipment.

Need Number	Transmission Line / Substation Locations	Existing Line Rating (SN / SE)	Existing Conductor Rating (SN / SE)	Limiting Terminal Equipment
	Cabot – Lawson Junction 138 kV Line	287 / 287	297/365	Line Relaying, Line Trap
APS-2020-004	McCalmont – Lawson Junction 138 kV Line	267 /287	297 / 365	Substation Conductor, Line Relaying, Line Trap
	Fawn – Lawson Junction 138 kV Line	294/342	308/376	Substation Conductor, Line Trap
	Charleroi – Union Junction 138 kV Line	274/302	296/302	Substation Conductor, Line Trap
APS-2020-005	Mitchell – Union Junction 138 kV Line	295 / 342	308/376	Substation Conductor, Line Trap
	Peters – Union Junction 138 kV Line	294/342	308/376	Substation Conductor, Line Trap
ABC 2020 000	Gordon – Lagonda 138 kV Line	293/343	309/376	Substation Conductor, Line Relaying, Line Trap
APS-2020-006	Lagonda – Windsor 138 kV Line	261/311	297/365	Substation Conductor, Line Relaying, Line Trap
PN-2020-015 APS-2020-008	Blairsville East – Social Hall 138 kV Line	225 / 287	243 / 294	Substation Conductor, CTs, Line Relaying, Line Trap

Selected Solution:

Need Number	Transmission Line / Substation Locations	Supplemta I Project ID	New MVA Line Rating (SN / SE)	Scope of Work	Estimate d Cost (\$ M)	Target ISD
	Cabot – Lawson Junction 138 kV Line		297/365	Cabot 138 kV Substation – Replace line relaying, breaker, and line trap		
APS-2020-004	McCalmont – Lawson Junction 138 kV Line	s2290	297/365	 McCalmont 138 kV Substation – Replace line relaying, breaker, substation conductors, and line trap 	\$2.5 M	5/19/2022
	Fawn – Lawson Junction 138 kV Line		308/376	Fawn 138 kV Substation – Replace line relaying, breaker, substation conductors, and line trap		
	Charleroi – Union Junction 138 kV Line	s2291	296/302	Charleroi 138 kV Substation – Replace line relaying, substation conductors, and line trap		5/28/2022
APS-2020-005	Mitchell – Union Junction 138 kV Line		308/376	Mitchell 138 kV Substation – Replace line relaying, substation conductors, and line trap	\$1.6 M	
	Peters – Union Junction 138 kV Line		308/376	 Peters 138 kV Substation – Replace line relaying, substation conductors, and line trap 		
ABS 2020 00S	Gordon – Lagonda 138 kV Line	2222	308/376	Gordon 138 kV Substation – Replace line relaying, substation conductors, and line trap	¢4 4 NA	6/4/2022
APS-2020-006	Lagonda – Windsor 138 kV Line	s2292	297/365	Windsor 138 kV Substation – Replace line relaying, breaker, substation conductors, and line trap	\$1.4 M	6/1/2022
PN-2020-015 APS-2020- 008	Blairsville East – Social Hall 138 kV Line	s2314.2	243/294	Social Hall 138 kV Substation – Replace line relaying, breaker, substation conductors, line trap, and current transformers	\$1.2 M	6/1/2021





Need Number: APS-2020-010

Process Stage: Submission of Supplemental Project for inclusion in

the Local Plan 10/05/2020

Previously Presented: Need Meeting 05/22/2020 Solution Meeting 07/17/2020

Project Driver:

Customer Service

Specific Assumption Reference:

New customer connection request will be evaluated per FirstEnergy's "Requirements for Transmission Connected Facilities" document and "Transmission Planning Criteria" document.

Problem Statement:

New Customer Connection – A customer requested 138 kV service, anticipated load is 10 MW, location is near the Rider – Weston 138 kV line.

Requested in-service date is December 2020.

Geographic Map: Include all facilities mentioned on slide, small locator map and a legend.

APS Transmission Zone M-3 Process Mon Power

Need Number: APS-2020-010

Process Stage: Submission of Supplemental Project for inclusion in

the Local Plan 10/05/2020

Selected Solution:

 Tap the Rider-Weston 138 kV line approximately 3.5 miles from Rider substation and build a 138 kV line one span toward the proposed customer substation

• Install two (2) 138 kV in-line switches on either side of the new customer tap connection

• Install one (1) 138 kV in-line switch on the line extension towards the customer substation

Estimated Cost: \$0.9M

Projected In-Service: 12/31/2020

Supplemental Project ID: s2293

Model: 2019 Series 2024 Summer RTEP 50/50



Revision History

2/19/2020 – V1 – Local Plan posted to pjm.com for s2045.2, s2051.2, s2052.1

5/28/2020 – V2 – Local Plan posted to pjm.com for s2205

10/5/2020 – V3 – Local Plan posted to pjm.com for S2288, S2289, S2290, S2291, S2292, S2314.2, S2293